

A Brave Rewards

Media Kit

Index

Company Overview & Core Offering	page 3
What Makes Brave Unique	page 4
Audience Demographics	page 5
Ad Units	page 8
Push Notifications	page 9
MacOs	page 11
Windows	page 12
Linux	page 13
Mobile	page 14
Sponsored Images	page 15

Brand Lift Survey	page 17
Rate Card & Pricing	page 20
Budget Requirements	page 21
Campaign Criteria	page 22
Campaign Performance	page 23
Billing	page 26
Restricted and Prohibited Categories	page 27
Next Steps	page 28



Company Overview & Core Offering

<u>Brave</u> is the first global digital ad platform built for privacy, offering advertisers the opportunity to participate in a premium, brand safe, and opt-in ad ecosystem, designed for a future without 3rd party cookies. Its privacy-focused browser provides users with the fastest browsing experience, and the highest level of privacy in the marketplace. Users have full control and earn rewards through the Basic Attention Token. With 25 million users worldwide and a 9% CTR platform average, brands choose Brave as their preferred advertising platform.

What makes Brave Unique

- 1st global digital ad platform built for privacy
- Opt-in, engaging ad formats
- 9% CTR platform average
- Contextual and intent based ad matching capabilities
- Cookieless conversion reporting

Type of media Brave supports

- Text (headlines, calls-to-action)
- High resolution images

Audience, Category, and Platform details

- 25M+ Monthly Active Users
- 9M+ Daily Active Users
- 200+ content categories, all major and sub verticals, as defined by the IAB

Audience Demographics

Based on over 9,000 respondents from Q1 2020 survey details



Adults 25-49

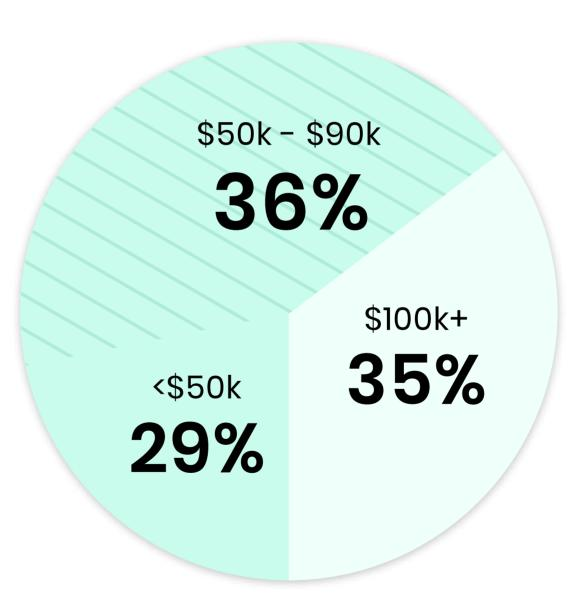
69%

Education

College Degree

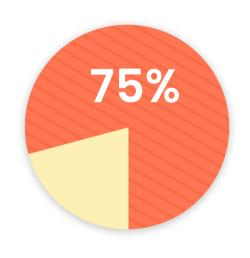
45%

Income

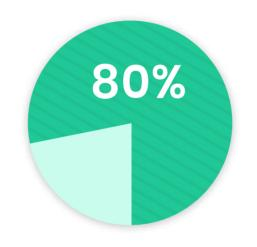




Why Are Brave Users Unreachable Elsewhere?



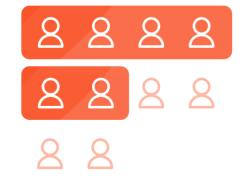
75% of their time is spent browsing online via the Brave browser that blocks ads




80% do not watch ad supported TV



Only 50% of Brave users use Facebook



6 in 10 use an ad blocker when using other browsers so programmatic ads aren't viewed



1/3 as likely to use Snapchat, Tiktok and Tumblr than general online population



Brave Users: User Attributes



3 in 4 own crypto-currency



3 in 4 Brave users consider themselves technology early adopters












1 in 5 users purchase almost everything online



1 in 3 consider themselves hard core gamers





3 in 10 are responsible for making hardware and software purchases for their companies



Ad Units

Push Notifications

Sponsored Images



AD UNITS

Push Notifications

High-Performance Advertising

MacOS • iOS • Android • Windows

As consumers browse, they are presented Push Notifications featuring the brand name, a call to action that drives the user to the advertiser's desired landing page, and a click-through URL.. Push Notifications are an ideal addition for advertisers looking to add engagement, quality site traffic, and DR/acquisition to their campaigns...

- A video covering Brave Rewards and Brave Ads is available <u>HERE</u>.
- For a more in-depth view, a video presentation is available HERE.

Push Notifications Content



Casper

Upgrade your sleep. Try any mattress for 100 nights.

Close

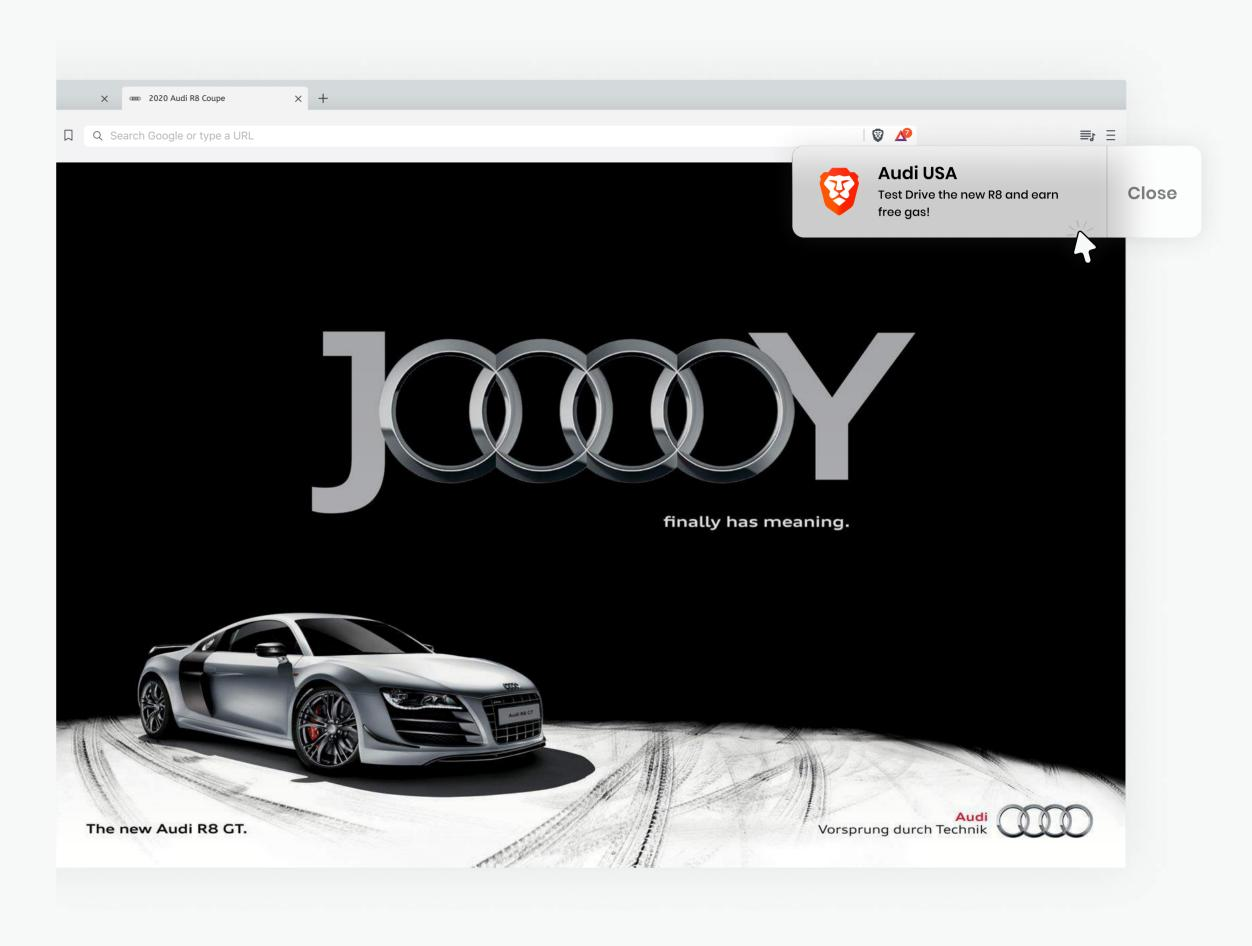
- Brand Name (up to 30 characters)
- Call to action (up to 60 characters)
- Clickthrough URL (landing page/destination URL)

Note:

Our system checks clickthrough URLs to make sure that they are https:// (secure), and does not permit redirects between the click and the destination URL. The only exceptions are for redirects from the same domain (TLD+1). Destination URLs should have domains that match the brand or parent company. Please avoid the use of ALL-CAPS text in the brand name and call to action for your ad. There may be some exceptions. All ads are reviewed by our team prior to launch.

Macos

On MacOS, the Push Notification ads appears in the upper-right corner of the screen. When a user clicks through the ad, they are directed to a unique landing page or a URL of the advertisers choice.

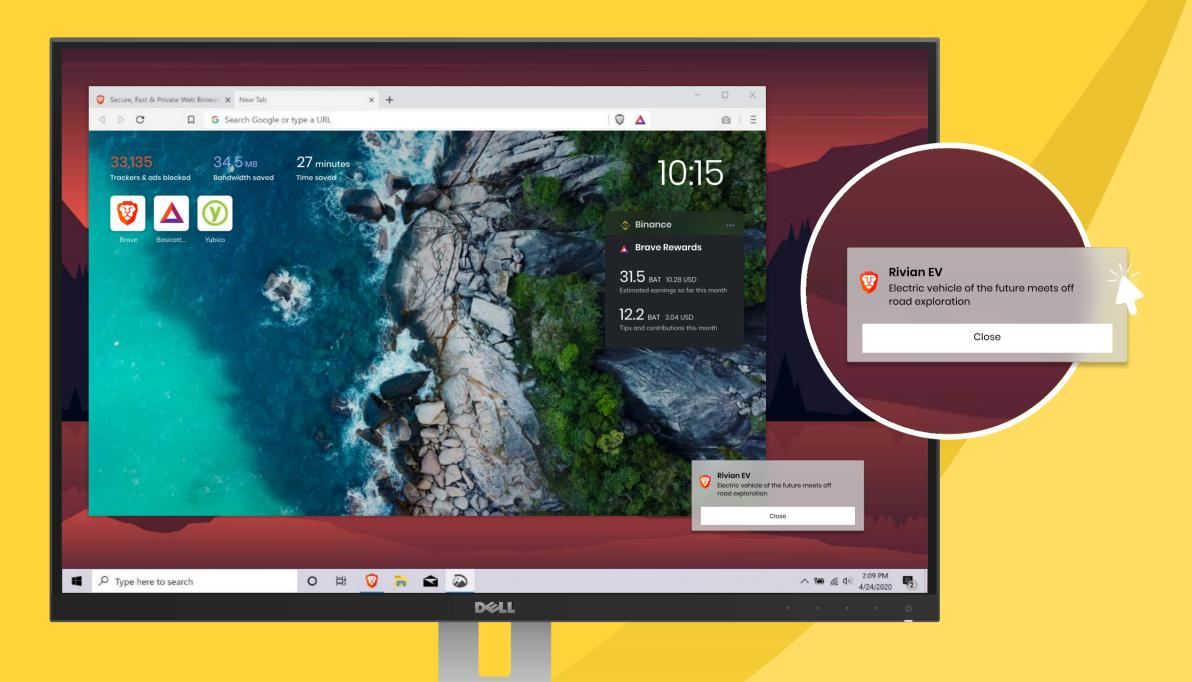




Windows

On Windows, the Push

Notification ad appears in the bottom-right corner of the screen.

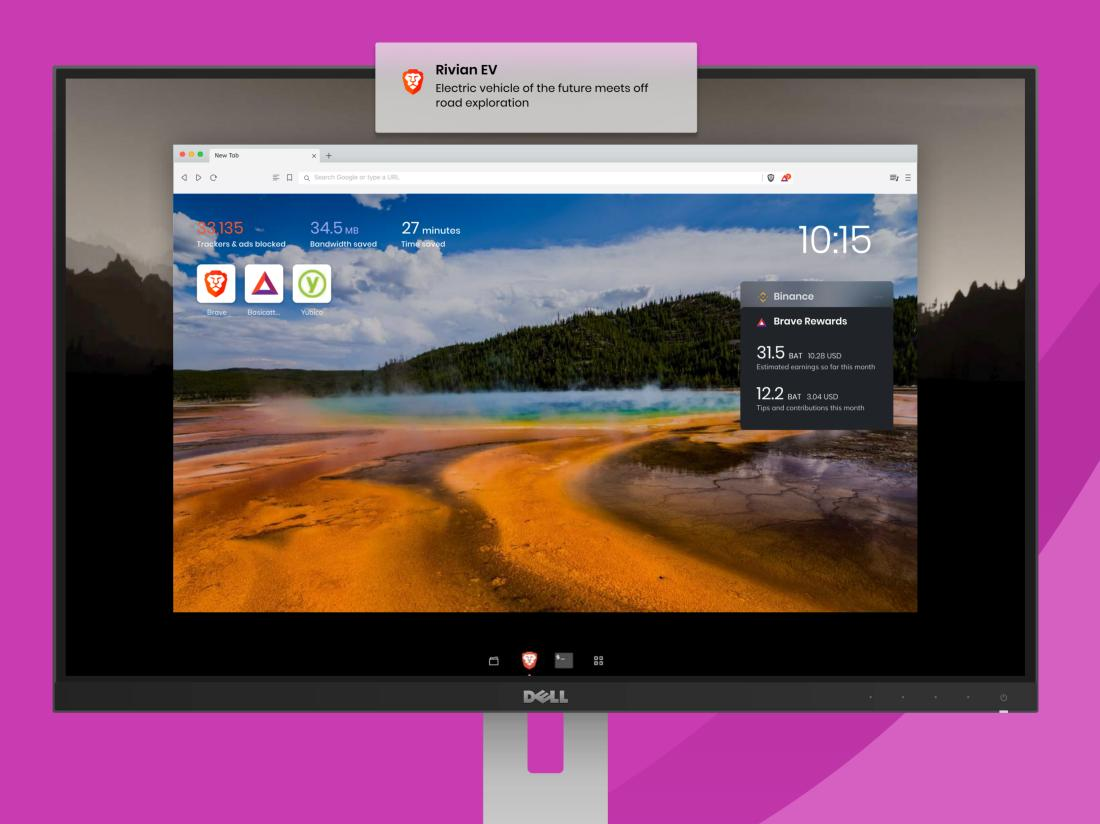




Linux

On Linux, the Push


Notification ad appears at
the top of the screen.





Mobile

A Push Notification ad appears on the user's screen. On mobile, this notification appears on the top of the screen:

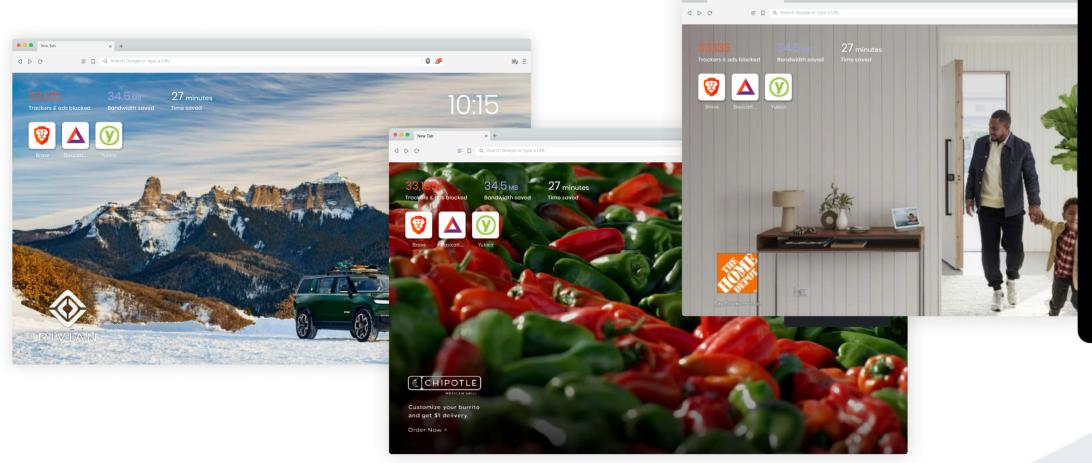




AD UNITS

Sponsored Images

A high-impact introduction for your brand to millions of daily active users.







About Sponsored Images

Striking, high-definition images, featured in the Brave new tab image rotation. - Advertisers have the opportunity to feature their brand prominently in this coveted space in front of millions of consumers. Sponsored Images are private, first party ads without user tracking and are available across desktop and mobile devices and major operating systems. Designed for high-impact branding and awareness campaigns.

- Full screen, immersive images. Each brand and image is approved individually by Brave, and the format is limited to the large image and a small logo overlaid at the lower left.
- **Private.** The ad acts more like a billboard than a typical digital ad the sponsorship is the same for everyone in a given country.
- Shown by default to everyone using Brave globally. They appear in the image rotation, and are shown in every fourth new tab created. Users can turn off sponsored images (or all background images) directly on the new tab page. There are currently 16 background images bundled with the browser, periodically updated.

Brand Lift Survey

Brave Brand Lift Surveys measure the impact of Brave campaigns on key branding metrics. Brave Brand Lift Surveys utilize a "pre" and "post" methodology to compare brand perceptions among Brave users prior to the campaign launch and post campaign.

Pre-Survey

Sent to Brave users utilizing the same geo ad matching and platforms as the advertisers campaign. Survey invitations are sent through Push Notifications.

Post-Survey

Identical survey questions are sent to Brave users who have been exposed to the campaign also through the Push Notifications. A few additional questions will be included about ad recall and actions taken.



Key Brand Metrics

Depending on the advertisers' objective, the survey may include questions regarding:

- **Brand awareness**
- **Brand perceptions**
- **Purchase intent**
- Brand usage/purchases

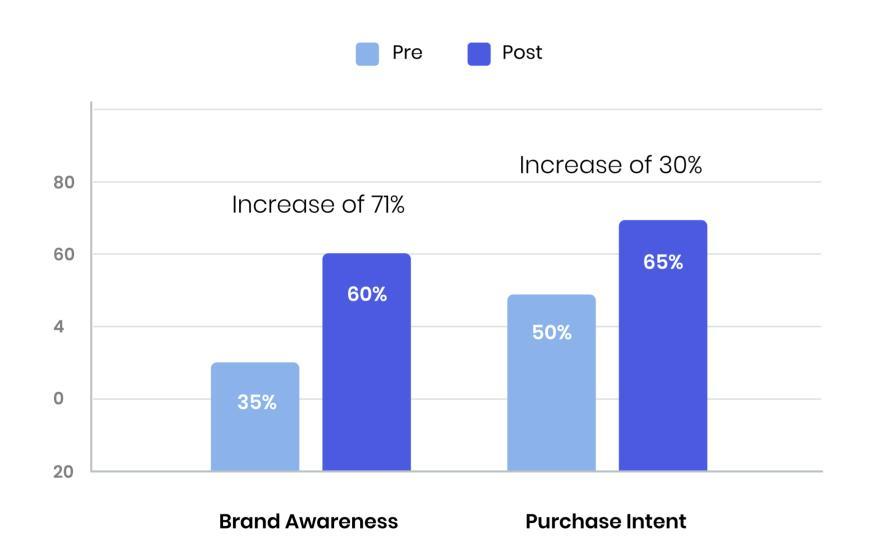
Reporting

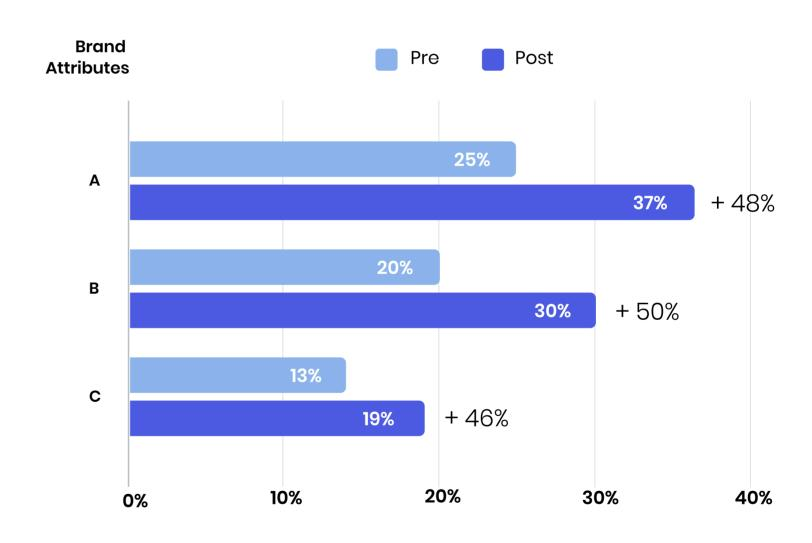
Survey results should be available within 4-5 days after the campaign has finished running. Results can be provided overall and can be analyzed among key demographics that are important to an advertiser.

NOTE: The delta between the post-campaign results and the pre-campaign results are attributed to advertising exposure on Brave.



Sample Report







Rate Card

Push Notifications

Brave Push Notification Ads consist of pricing in two-tiers. Advertisers have the option of using CPM or CPC for their rate.

\$20CPM or \$0.20CPC

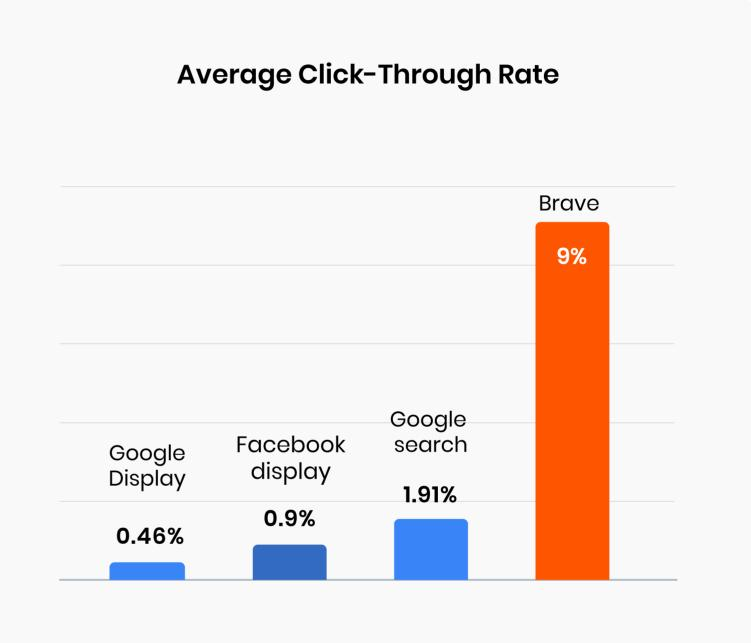
Sponsored Images

Sponsored Image pricing is:

\$20 CPM

Note: Discounted volume rates are available through the designated Brave representative.

All ads are subject to pre-flight quality and security review.



Budget Requirements

Push Notifications:

 Minimum spend of \$10,000+ for 30 Days for conversion purchase goal.

Sponsored Images:

Minimum spend of \$50,000/day.



Campaign Criteria

Ad Matching

Brave Ads uses local machine learning to automatically match ads directly from the end user's browser. Brands can also elect to assign content categories to their campaigns. Our optional contextual matching options are available HERE. Optional categories only apply to countries that have been active with ads for a minimum of 120 days.

Note: Please see Brave's Transparency page for an updated list of available countries **HERE**.

Geography

Country-level ad matching is currently available for 30 countries including the United States, Canada, Mexico, and the top countries in Europe, South America, Asia & Pacific, and Africa. Ads are currently available on our desktop and mobile on both Android and iOS platforms. State-level campaign matching available within the US.

Operating System

OS-level matching granularity is also available as is state level ad matching which offers advertisers the ability to match ads to users based on the US State of the user in all 50 states.



Campaign Performance

Once your Brave Ads campaign has been staged and approved for deployment, you'll be receive access to your Brave Ads Reporting Dashboard. Campaign dashboards update hourly, with the option to export reports on demand.



Metrics

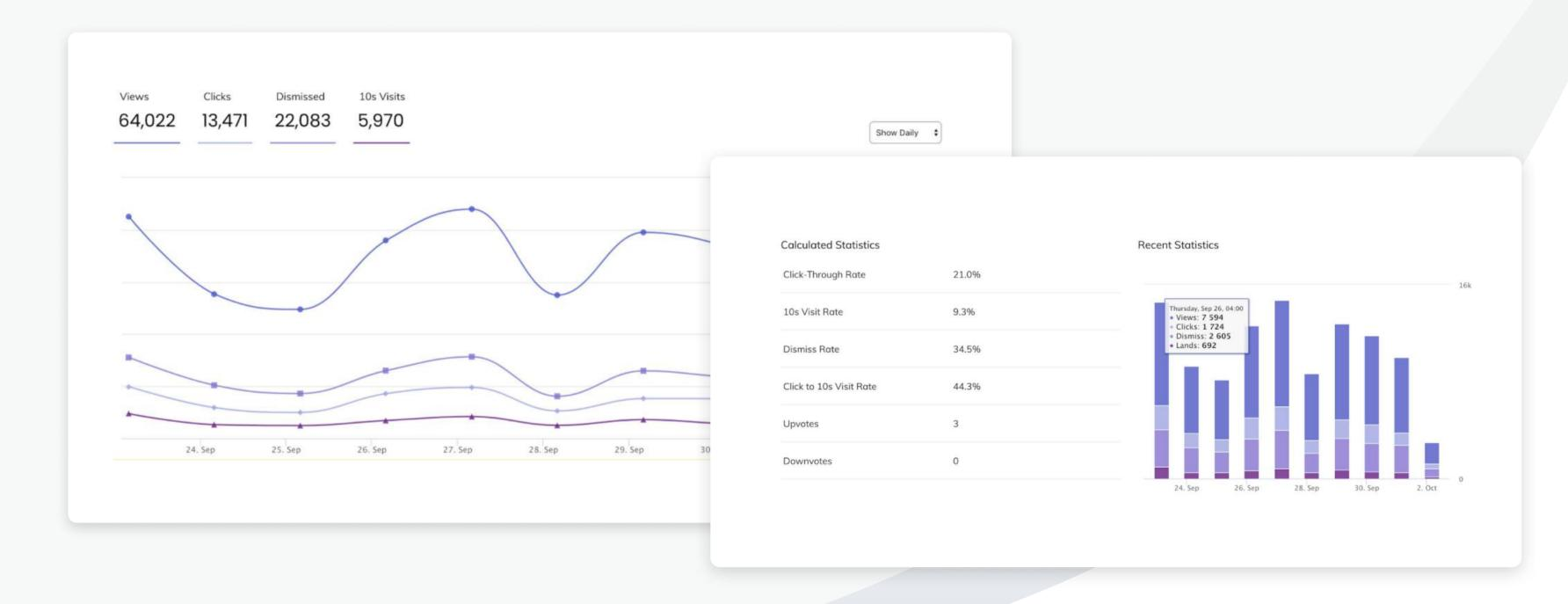
- Views: Push Notifications served
- Clicks: Consumer clicked through the ad to the advertiser's landing page
- Dismissed: User clicked to close and dismiss the notification before the default notification timeout
- 10 Second Visits: User clicked through the ad, and spent a minimum of 10 consecutive seconds in the landing page in the active tab.
- Upvote & Downvote: Brave users have the option to upvote or downvote notifications from the Brave Rewards menu. This is only available on desktop.

- Conversions: Report successful 1, 7 or 30-day view-through or post-click conversions for purchase completion, successful registration or thank you landing page URLs. We strongly recommend including conversion reporting for your Brave campaign. Download Conversion & Attribution Guide HERE.
- Brand Lift: Brave offers 1st party Brand Lift Surveys to measure impact of your campaign across awareness, consideration, and purchase intent. Brave Brand Lift Surveys are included as added value for media investments above \$50K USD.



Brave Ads Reporting Dashboard

Visualize your Brave Ads campaign performance. Updated hourly





Billing

- Campaigns are invoiced at the end of the monthly billing cycle for the calendar month.
- Payment is due within 30 days of receipt of the invoice.
 - You will be issued credentials to access your reporting
- dashboard to track daily campaign delivery and export reports.

Pay in USD or BAT

By default, ad campaigns are set up to be billed in USD. Advertisers may also choose to pay using Basic Attention Token(BAT), if preferred. No cryptocurrency knowledge is required. You can cancel your Push Notifications campaign with Brave at any time. If you choose to cancel your campaign, you will only be billed for the ads already served.

For Sponsored Images, if you cancel within 7 days of the

campaign going live, you will be charged 50%.



Restricted and Prohibited Categories

Campaigns cannot currently advertise products and services for the following prohibited and restricted categories:

Note: While currently unavailable, advertising to restricted categories may become available in the future.

- CBD
- THC
- Tobacco
- Vaping
- Pharmaceuticals
- Gambling

- Adult content
- Politics
- Violence
- Content targeting children
- Content targeting expecting mothers

Next Steps

- Please send an email to adsales@brave.com to get started.
- Your Brave Ads Representative will connect you with a member of our ad operations team.
- Ad operations will review, setup and deploy your campaign.
- Ad operations will generate access credentials for your reporting dashboard, so you can monitor daily delivery and generate reports.
- Review Brave's Terms of Service HERE



Get started

Contact adsales@brave.com